





'Thoughts become things' when you leave the realm of average thinking and follow your dreams by applying the right decision, driven by your mind. Fitness is a 'state of mind', which needs constant trigger to put ones thought into action.

Every action needs a reason for accomplishing it. Staying fit manifests in the physicality and inner well-being which everyone aspires. Every time you make a resolve and step-up your fitness goals, life gets the better of you and positive thoughts lead to positive outcomes.

VIVA Fitness is an accomplished brand in the world of fitness equipment, designed both for commercial and home use. It thrives on the belief that with the right set of tools, a fitter person is better off in accomplishing his personal and professional goals.

























T-1919 Commercial Treadmill

- AC driving system provides higher torgue of power for heavy loading
- 3.5 HP AC continuous (7.0 HP Peak) motor
- 23.6" x 63" running surface
- Speed 1~22 kmph
- \bullet Precise incline control from 0~15%
- Clear & luxurious design, 6 window LED display showing time, speed, incline, calories, distance, program & heart rate
- Various motivating programs for different workout requirements
- 6 PCS rubber cushion for excellent shock absorption that provideds suitable push off to reduce the possibility of most of injury to knees and joints
- Heavy duty 2.5mm reliable orthopedic running belt
- MP3 connected with speakers, blue tooth music and Fit show App
- Sweat proof console design
- Two cup / bottle holders
- Maximum User Weight: 180 kgs
- LXWXH: 201X92X159 CM.







Q3Light Commercial Treadmill Specifications

































































E200

Commercial Elliptical

Specifications

- LED dot matrix console readouts: TIME, DISTANCE, CALORIES, PULSE, SPEED / RPM, LEVEL, WATT, FAN etc.
- Various motivating programs for different workout requirements.
- Level Control: 24 resistance levels.
- Dual Technology resistance with both magnetic and air.
- 520mm x 240mm unique stride length.
- 8 kgs flywheel.
- Both forward & reverse motions offer various workout options.
- Hand held pulse sensors enable to monitor the heart rate all times.
- With ipad holder & bottle cage.
- Unique durable floor levelers on front & rear stabilizer.
- Transport wheels on the front stabilizer, providing easy movement to move the items.
- With adaptor power system.
- Maximum user weight: 150 kg.
- LXWXH: 162X65X180 CM.



KH-740

Elliptical Cum Recumbent Bike

- 10 kgs / 2 ways Magnetic fly wheel system.
- 20" long stride length.
- 32 levels auto Tension system.
- 7" Large LCD display for speed, time, distance, calories and pulse.
- Various motivating programs for different workout.
- With phone / tablet stand.
- Comfortable cushioned pedals.
- Handle bar with hand pulse.
- Assembled size:1570*950*1280MM.
- Max. User Weight 125 Kgs.



Light Commercial Elliptical

Specifications

- 20" long stride.
- · 3 section manual incline.
- Blue backlight LCD display.
- Readouts: Time, speed, distance, calories, pulse, watt, program, bodyfat (height/weight/age) and level.
- Multiple programs including 1 Manual, 4 HRC, 1 Watt,
- 11 preset, 4 Users and 3 Fitness test.
- Handheld pulse sensor.
- · Magnetic flywheel.
- With adapter power system.
- Resistance level 24.
- · Transport wheels.
- · Adjustable floor levelers.
- Maximum User Weight: 130kgs.
- LXWXH: 176X68X179 CM



KH-580 Light Commercial Elliptical

- 18" long stride.
- Adjustable swing bar.
- LCD display readouts: Time, Distance, RPM, Speed, Calories, Pulse and Watts.
- Multiple programs including 1 Manual, 4 HRC, 3 Goal and 5 Users.
- Handheld pulse sensor.
- 30 cm fly wheel.
- Motor magnetic 24 level resistance.
- Transport wheels.
- Adjustable floor levelers.
- With adaptor power system
- Maximum User Weight: 130 Kgs.



KH-690

Light Commercial Elliptical

Specifications

- Drive
 Pull Motor System with poly V-belt.
- Resistance system : New Technology silent programmable magnetic resistance system.
- Resistance level: 32 levels.
 With adaptor power system.
- Monitor

Advance LCD display.

- Display readouts : Time, Distance, Speed, Level, Calories, Pulse & Watts.
- 10 programs.

Special Features

- . With 4 level manual incline.
- Adjustable stride for ultimate workout.
- Both forward and reverse motions offer various workout options.
- Heavy -gauge, epoxy hybrid, steel frame.Low impact workout.
- $\mbox{-}$ Long stride & 9 kg of rotating flywheel ensures smooth & dynamic elliptical movement. Comfy over-sized, non-slip pedals.Handheld pulse sensors.

- Dual action handle bars with high density foam grips.
- Accessory tray & built-in reading rack.
- Transport wheels
- Zwift support.
- Bluetooth support.
- Adjustable floor levelers.Maximum User Weight: 150 Kgs.
- LXWXH: 165X63X170 CM.



KH-965 Light Commercial Elliptical

- 20" long stride length with 2 levels of adjustment.
- Adjustable swing bar.
- Display readouts : Time, Distance, RPM, Speed, Calories, Pulse, Body Ratio, BMI, BMR and Temperature.
- Various motivating programs for different workout requirements.
- Handheld pulse sensor.
- 10kgs flywheel.
- 15 level Magnetic resistence system.
- Transport wheels.
- Adjustable floor levelers.
- Maximum User Weight: 135 Kgs.



Light Commercial Elliptical

Specifications

- 20" long stride length with 2 levels of adjustment.
- · Adjustable swing bar.
- Display readouts: Time, Distance, RPM, Speed, Calories, Pulse, Body ratio, BMI, BMR and Temprature.
- Handheld pulse sensor.
- 10 kgs fly wheel.
- Magnetic 8 level manual tension control system.
- · Transport wheels.



KH-753 Programable Magnetic Elliptical

Specifications

- 8 Kg magnetic wheel with two way system.
- 16 level digital resistence system.
- Computer display for speed, time, distance, temperature pulse & calories.
- · With hand pulse.
- Smooth & silent belt transmission.
- · With wheels for easy movement.
- Max User Weight: 120 Kgs.



KH-653 Magnetic Elliptical

Specifications

- 8 Kg magnetic wheel with two way system
- 15 level manual Tension Control System
- · Computer display for speed, time, distance, temperature, pulse & calories
- With hand pulse
- Smooth & silent belt transmission

• With wheels for easy movement. Max User Weight 120 Kgs



KH-736 Magnetic Elliptical

- · Assembled with "universal Pivot Joint" for crank axle.
- · Computer display for time, speed, distance, pulse, cal, rpm, scan, pulse recovery.
- 15 level manual tension control.
- 8 kgs. Two ways, flat belt, disk crank.
- Manual adjustable stride length.
- · With hand pulse.
- Transport wheels.
- Maximum User Weight 120 kgs.



KH-265 Magnetic Elliptical

Specifications

- Assembled with 'Universal Pivot Joint' for crank axle.
- Computer display for speed, time, distance & calories.
- 3 racing games integrated in the computer display.



KH-735 Magnetic Elliptical

Specifications

- · Assembled with 'Universal Pivot Joint' for crank axle.
- · Computer display for speed, time, distance and calories.
- 8 level Tension Control System.

• 3 racing games integrated in the computer display.

• G1 to G4 training modes available.

· With wheels for easy movement.

• TUV / GS approved.

• With hand pulse and body fat.

• Maximum User Weight 110 Kgs.



KH-80201 Magnetic Elliptical

Specifications

- for crank axle.
- calories and room temperature.
- 6 Kg fly wheel with inner magnetic system.
- With wheels for easy movement.



KH-70201 Magnetic Elliptical

- · Assembled with 'Universal Pivot Joint' for crank axle.
- · Automatically adjust the tolerance of disk
- Computer display for speed, time, distance,
- calories and room temperature. • 6 Kg fly wheel with magnetic system.
- 8 level Tension Control System.
- · With wheels for easy movement.
- · Adjusting caps for uneven floor.
- With hand pulse and body fat.
- Maximum User Weight 100 Kgs.



Magnetic Elliptical

Specifications

- Assembled with 'Universal Pivot Joint' for crank axle
 Large LCD display for speed, time, distance & calories
- 8 level Tension Control System
- With 4 kg flywheel
 Belt driven with magnetic resistence system
- · With wheels for easy movement
- With adjustable seatAdjusting caps for uneven floor



KH-350 Metallic Double Burner

Specifications

- Orbitrek with seat and hand pulse. Luxurious design with steel wheel for.
- smooth working.
- Brake system for tension control.Additional handle support in front.
- Can be used as a cycle or cross-trainer.Computer display for hand pulse, time,
- speed, distance and calories.

 Adjustable handle bars for varying heights.
- Max User Weight: 100 Kgs



KH-65

KH-235

Metallic Double Burner

Specifications

- · Orbitrek with seat and hand pulse.
- · Luxurious design with steel wheel for. smooth working.
- · Brake system for tension control.
- 6 Kg fly wheels.
- Can be used as a cycle or cross-trainer.
- Computer display for hand pulse, time, speed, distance and calories.
- · Adjustable handle bars for varying heights.



KH-200 Double Burner

Specifications

- Orbitrek with seat.
- •Can be used as a cycle or cross-trainer.
- ·Computer display for time, speed, distance & calories.
- Micro adjustable tension control.
- · Adjustable handle bars for varying heights.

KH-195 **Double Burner**

- Orbitrek with seat.
- ·Can be used as a cycle or cross-trainer.
- •Computer display for time, speed, distance & calories.
- Micro adjustable tension control.
- · Adjustable handle bars for varying heights.





Magnetic Recumbent Bike

Specifications

- 7 Kg Flywheel.
- 16 level Digital System System.

 Computer display for speed, time, distance calories and pulse.

- With wheels for easy movement.
- Adjusting cap for uneven floor.
- · Deluxe big seats.
- Max. User Weight 125 Kgs.



Spe 7 K 15 Cor Wit Adj Del Max

KH-652 Magnetic Recumbent Bike

- 7 Kg Flywheel
- 15 level Tension Control System
- Computer display for speed, time, distance, calories and pulse
- With wheels for easy movement
- · Adjusting cap for uneven floor
- Deluxe big seats
- Max. User Weight 125 Kgs

KH-725 Magnetic Recumbent Bike





KH-724 Magnetic Recumbent Bike

- 8 level Tension Control System.
- Computer display for speed, time, distance, calories, RPM and pulse.
- With wheels for easy movement.
- Adjusting cap for uneven floor.
- TUV / GS approved.
- Maximum User Weight 110 Kgs.



KH-704 Magnetic Recumbent Bike

Specifications

- 6 Kg fly wheel with inner magnetic system.
- 8 level Tension Control System.
- Computer display for speed, time, distance, calories and pulse.
- Health Index: Pulse recovery and Body fat analyze.
- · With wheels for easy movement.
- Adjusting cap for uneven floor.
- TUV / GS approved.
- Maximum User Weight 100 Kgs.

KH-703 Magnetic Recumbent Bike

Specifications

- 6 Kg fly wheel with inner magnetic system.
- 8 level Tension Control System.
- Computer display for speed, time, distance, calories and pulse.
- Health Index : Pulse recovery and Body fat analyze.
- With wheels for easy movement.
- Adjusting cap for uneven floor.
- TUV / GS approved.
- Maximum User Weight 100 Kgs.



KH-64 Magnetic Recumbent bike

- Magnetic flywheel system
- 8 level manual Tension Control System
- Large LCD display for speed, time, distance, calories and pulse
- With 4kg flywheel
- Adjustable handle bar with hand pulse
- •Max. User Weight 100 Kgs



Commercial Upright Bike

Specifications

- LED display showing Pulse, Recovery, Time, RPM, Sp Watt, Heart Rate and Resistance.
- · With self generator system.
- 12 programs: 4 HRC, 3 goal, 1 recovery and 4 user.
- Magnetic brake with V-belt drive system.
- 16 levels tension control system.
- · With heart rate receiver.
- · Hand grips with pulse sensors.
- Counter balance pedals.
- With bottle holder.
- PU seat with adjustable height.
- Transport wheels.



KH-651 Magnetic Bike

Specifications

- 7 Kg Flywheel
- 15 level Tension Control System
- Computer display for speed, time, distance calories and pulse
- With wheels for easy movement
- · Adjusting cap for uneven floor
- Deluxe big seats
- Max. User Weight 125 Kgs



KH-751 Magnetic Bike

Specifications

- 7 Kg Flywheel.
- 16 level Digital Resistance System.
- Computer display for speed, time, distance calories and pulse.
- With wheels for easy movement.
- Adjusting cap for uneven floor.
- Deluxe big seats.
- Max. User Weight 125 Kgs.



KH-795 Magnetic Bike

- 6 Kg fly wheel with magnetic system.
- 8 level Tension Control System.
- · Computer display for speed, time, distance & calories.
- With hand pulse.
- · With wheels for easy movement.
- Adjustable seat height for different users.
- · Adjusting caps for uneven floor.
- TUV / GS Approved.



KH-715 Magnetic Bike

Specifications

- 6 Kg fly wheel with magnetic system.
- 8 level Tension Control System.
- Computer display for speed, time, distance, pulse, RPM, temperature & calories.
- 3 pcs advance crank system
- · With hand pulse.
- With wheels for easy movement.
- · Adjustable seat height for different users.
- Adjusting caps for uneven floor.
- TUV / GS Approved.
- Maximum User Weight 110 Kgs.



KH-63 Magnetic Bike

Specifications

- Magnetic flywheel system
- 8 level manual Tension Control System
- Large LCD display for speed, time, distance, calories and pulse
- With 4kg flywheel
- · Adjustable handle bar with hand pulse



KH-62 Magnetic Bike

Specifications

- Magnetic flywheel system
- 8 level manual Tension Control System
- Large LCD display for speed, time, distance, calories and pulse
- With 4kg flywheel
- Vertical & Horizontal seat adjustment
- Handle bar with hand pulse



KH-555 Magnetic Bike

- 5 Kg fly wheel.
- 8 level tension control system.
- Computer display for speed, time, distance and calories.
- With hand pulse.
- Handle bar adjustment
- With wheels for easy movement.
- Both way adjustable seat for different user.
- Adjusting caps for uneven floor.TUV / GS Approved.
- Maximum User Weight 100 Kgs.



KH-550 Magnetic Bike

Specifications

- 5 Kg fly wheel.
- 8 level tension control system.
- Computer display for speed, time, distance and calories.
- With hand pulse.
- With wheels for easy movement.

Ajustable seat height for different users.
Adjusting caps for uneven floor.

TUV / GS Approved.

Maximum User Weight 100 Kgs.



KH-442 X Bike

Specifications

- Magnetic wheel with two ways system.
- 8 Level Tension Control System.
- Computer display for speed, time, distance & calories.
- PU saddle with backpack
- Smooth & silent belt transmission.
- With wheels for easy movement.
- Adjustable seat height for different users.
- Max User Weight 100 Kgs.



KH-245 Air Bike

- Micro-adjustable tension.
- Computer display for speed, pulse, time, distance and calories.
- Adjustable seat height for different users.
- Pedal with strap.



Spin Bike

Specifications

- Can be used for clubs.
- · Adjustable resistance.
- Dipping handle bar.
- Ultra sturdy structure with 20 kgs CNC flywheel.
- With adjustable seat.
- · Computer functions : time, speed, distance, calories & pulse.
- Maximum User Weight 140 Kgs.



KH-152

Spin Bike

Specifications

- Sturdy structure with 21 kgs stainless steel fly wheels.
- · Adjustable resistance.
- · Dipping handle bar.
- · With adjustable seat.
- With bottle holder, without bottle.
- · Computer functions: time, speed, distance, calories & pulse.
- Maximum User Weight 120 Kgs.



KH-142

Spin Bike

Specifications

- Ultra sturdy with heavy duty crank.
- Fully adjustable Gel seat with sweat proof finish.
- · With 18 kg flywheel.
- Adjustable handle bar with up & down position.
- High quality ribbed belt with tension wheel driving system.
- Press type braking system.
- Rust proof aluminum seat and handle tube.
- Maximum user weight: 150 kg.
- LXWXH: 107X58X112 CM.



KH-140

Spin Bike

- · Sturdy structure with stainless steel fly wheel.
- Adjustable seat.
- · Adjustable and ergonomic handle bar assist the most comfortable sitting.
- Resistance levels : Variable.
 Computer display for showing time, distance, speed & RPM.
- SPD racing pedals.





318LP

MULTI GYM

- Innovative design and ideal for corporate & society use
- Multi station gym with 1 steel weight stacks of 90 Kgs.
- Multiple Exercise Function Seated bench press, Row, Pull down, Chest clamp, Tricep push down, Standing abdominal curl, Leg extension, Standing leg curl, Standing bicep curl, Golf, Arm extension, Front raise, Shrugs & Leg press.
- Durable powder coated finish
- Comfortable seat pads
- Arc cover for protection
- LXWXH: 219X222X213 CM



318MG

MULTI GYM

- Innovative design and ideal for corporate & society use
- Multi station gym with 1 steel weight stacks of 90 Kgs.
- Multiple Exercise Function Seated bench press, Row, Pull down, Chest clamp, Tricep push down, Standing abdominal curl, Leg extension, Standing leg curl, Standing bicep curl, Golf, Arm extension, Front raise & Shrugs.
- Durable powder coated finish
- Comfortable seat pads
- Arc cover for protection
- LXWXH: 213X150X213 CM





KH-4700 Home Gym

Specifications

- Home Gym with preacher curl.
- With push up bars.
- With situp bench.
- 130 LBS PVC weights with metal cover.
- Heavy 50mm x 50mm square tubular steel frame.



KH-313 Home Gym

Specifications

- Home Gym with weight cover.
- 150 LBS PVC weights.
- 60mm x 1.5mm oval tubular steel frame.
- With abdominal strap.



KH-312 Home Gym

- Home Gym without weight cover.150 LBS PVC weights.
- 60mm x 1.5mm oval tubular steel frame.
- With abdominal strap.



X75 FID BENCH

Specifications

- Heavy duty frame structure.
- Options of flat, incline & decline position.
- Can be used for multiple exercises.



- Flat, incline & decline position
- With preacher curl attachment
- With leg extension & prone leg curl







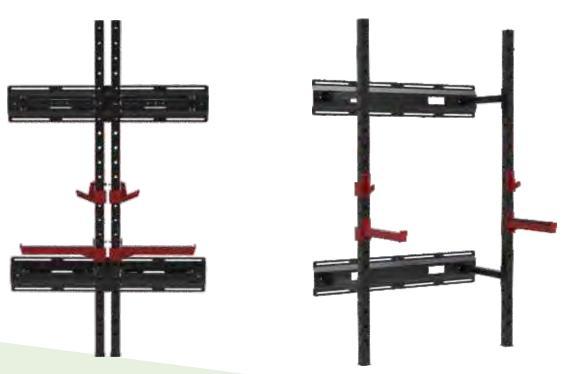


X400

WALL MOUNTED FOLDABLE SQUAT RACK

Specifications

DIMENSIONS: 115X138X230 CMSMAXIMUM WEIGHT LOADING CAPACITY: 200 KGS



X500 HALF RACK

Specifications

- DIMENSIONS: 126X180X232 CMS
- MAXIMUM WEIGHT LOADING CAPACITY: 200 KGS



X600

FUNCTIONAL RACK WITH LONG PULL

- DIMENSIONS: 154X170X232 CMS
 MAXIMUM WEIGHT LOADING CAPACITY: 120 KGS



X900 FTSM

- FUNCTIONAL TRAINER CUM SMITH MACHINE
- DIMENSIONS : 205X147X232 CMS
- WEIGHT STACK OF 80 KG X 2
- MAXIMUM WEIGHT LOADING CAPACITY: 200 KGS



SAVAGE

- FUNCTIONAL TRAINER CUM SMITH MACHINE CUM MULTI GYM
- DIMENSIONS : 180X219X227 CMS
- WEIGHT STACK OF 100 KG X 2
- MAXIMUM WEIGHT LOADING CAPACITY: 200 KGS



VX-3600

Olympic Weight Bench

Specifications

- Olympic Weight Bench.
- Flat / Incline / Decline positions.
- Adjustable incline for barbell set holder and seat.
- Padded rollers and seat for maximum comfort.
- Adjustable seat.
- Maximum User Weight 120 Kgs.



VX-3500

Olympic Weight Bench

Specifications

- Olympic Weight Bench.
- Adjustable incline for barbell set holder and seat.
- Padded rollers and seat for maximum comfort.
- Adjustable seat.
- Maximum User Weight 100 Kgs.



VX-3400 Adjustable Bench

Specifications

- Flat / incline / decline position
- Leg extension / curl
- Maximum user weight 90 kgs



VX-203a Adjustable Utility Bench

- Ideal exercise for building and tightening upper / lower body and abdominal muscles.
- Adjustable incline and decline.
- Padded seat for maximum comfort.



KH-215

3 TIER DUMBBELL RACK

Specifications

- Sturdy Design.
- Made from Heavy Duty Cast Iron angles.
- Can hold upto 8-10 pairs of dumbbell.



KH-216 3 IN 1 STORAGE RACK

Specifications

- Sturdy Design.
- Made from Heavy Duty Cast Iron angles.
- Can hold upto 8-10 pairs of dumbbell.
- Can store weight plates and 4 barbells.



KH-218 Dumbbell Rack

Specifications

- Made from Heavy Duty Cast Iron angles.
- Can hold 10 pairs of Dumbbells.



VX-102 SIT-UP BENCH

- Ideal exercise for building and tightening abdominal muscles.
- Ajustable inclination.



RUBBER COATED VIVA POWER FIXED BARBELLS WITH STRAIGHT AND CURL HANDLE BAR

- Made from high grade virgin rubber for long life.
- Dia 30mm and length 100cm.
- Tear proof, soundless & bouncy effect.

AVAILABLE SIZES
KGS
10
15
20
25
30
35
40



VIVA THERMO POWER SOLID DUMBBELLS

- Made from high grade thermoplastic rubber (TPR) for long life.
- Tear proof, soundless & bouncy effect.



AVAILABLE SIZES
KGS
2.5
5
7.5
10
12.5
15
17.5
20
22.5
25
30
35
40
45
50

VIVA POWER SOLID DUMBBELL

- Made from high grade virgin rubber for long life.
- Tear proof, soundless & bouncy effect.



AVAILABLE SIZES
KGS
2.5
5
7.5
10
12.5
15
17.5
20
22.5
25
27.5
30
35
40
45
50

VIVA FORCE DUMBBELLS

- Made from high grade rubber compound for long life.
- Tear proof, soundless & bouncy effect.



	SIZES
ıd	KGS
	2.5
	5
	7.5
	10
	12.5
	15
	17.5
	20
	22.5
	25
	27.5
	30
	35
	40

AVAILABLE

HEXAGON DUMBBELL

- Made from rubber for long life.
- Tear proof, soundless & bouncy effect.



AVAILABLI SIZES	
KGS	
2.5	
5	
7.5	
10	
12.5	
15	
17.5	
20	
25	

COLOURED BUMPER PLATES

• Made from high quality rubber.

AVAILA SIZE	
KGS	3
5	
10	
15	
20	
25	



VIVA FITNESS TPR OLYMPIC HOLE PLATES

- Made from high grade thermoplastic rubber for long life.
- Tear proof, soundless & bouncy effect-



AVAILABLE SIZES
KGS
1.25
2.5
5
7.5
10
15
20
25

VIVA POWER OLYMPIC HOLE PLATES

- Patented: Unique Anti Roll Design
- Made From Durable And Premium Grade Virgin Rubber
- Aesthetically Designed With Epdm Red Granules
- Ergonomically Designed Grips
- Long Lasting Aluminium Bushes



AVAILABLE SIZES
KGS
1.25
2.5
5
7.5
10
15
20
25

VIVA FORCE OLYMPIC HOLE PLATES

- Made from high grade virgin rubber for long life.
- · Tear proof, soundless & bouncy effect

|--|

A\	VAILABLE SIZES
	KGS
	1.25
	2.5
	5
	7.5
	10
	15
	20
	25

NEOPRENE KETTLE BELL



AVAILABLE SIZES
KGS
2
4
8
12
16
20
24
28
32

IR94088

STRONGMAN THICK BARBELL

- Unique 50 mm grip bar
- Hard chrome tempered alloy steel
- Max loading: 1600 lbs
- 7.2 ft olympic length.
- Net weight: 20 kgs.



IR94039

HEAVY DUTY OLYMPIC BAR

- Net weight : 20 kgs.
- 7.2 ft olympic length.
- Made from carbon steel.
- High quality nickel chrome finish.
- Shaft diameter: 30mm.
- Sleeve diameter : 50mm.
- Sleeve length: 14".
- Max. load capacity: 816 kg / 1800 Lbs.



IR9405272" OLYMPIC BAR

- Net weight: 13 kgs.
- High quality nickel chrome finish.
- Shaft diameter : 28mm.
- Sleeve diameter: 50mm.
- Sleeve length: 11".

IR101

COMPETITION OLYMPIC BAR

- Net weight: 20 kgs.
- 7.2 ft olympic length.
- Flexible barbell made from heat treated Spring Steel.
- High quality nickel chrome finish.
- Comes with 2 bronze bush & 4 needle bearing.
- Shaft diameter: 28mm.
- Sleeve diameter: 50mm.
- Shaft length: 51.5".
- Sleeve length: 15.2"
- Max. load capacity: 907 kg / 2000 Lbs.



IR94038

OLYMPIC BAR

- Net weight : 16 kgs.
- 7.2 ft olympic length.
- Made from carbon steel.
- High quality nickel chrome finish.
- Shaft diameter: 28mm.
- Sleeve diameter: 50mm.
- Sleeve length: 14".



IR94051

60" OLYMPIC BAR

- Net weight: 11 kgs.
- High quality nickel chrome finish.
- Shaft diameter : 28mm.
- Sleeve diameter : 50mm.
- Sleeve length: 10".





IR94048

48" OLYMPIC BAR

Net weight: 10 kgs.

• High quality nickel chrome finish.

Shaft diameter : 28mm.Sleeve diameter : 50mm.

• Sleeve length: 8".



IR102MULTI GRIP BAR

• Size: 2.2 meter



IR94047

47" EZ CURL BAR

Net weight: 10 kgs.

High quality nickel chrome finish.

Shaft diameter : 28mm.Sleeve diameter : 50mm.

• Sleeve length: 8".



IR94083
56" OLYMPIC BAR



MAG HANDLE SET OF 5



IR94025 14" REGULAR RUBBER HANDLE HOLLOW BAR

• Matches our small hole rubber plates



IR94046
OLYMPIC TRICEP BAR



IR95069 NYLON LAT ROPE



IR9501738" SOLID LAT BAR



IR95021



IR95023



IR94045 OB20" OLYMPIC BAR



IR94064
OLYMPIC BAR COLLAR (PLASTIC)



IR94061 COLLAR



IR9501548" SOLID LAT BAR



IR95020 20" SOLID LAT BAR



IR95022



IR95025



IR95019



IR95029



IR95028



IR103 ROPE TRAINNER

- Unique cardio workout
- Adjustable resistance control





IR95024



IR95026



IR94084



IR94089 OLYMPIC BAR PIVOT



IR94090 T BAR HANDLE



POUND PAD







INTRODUCING
TUNTURI ROUTES APP
For all our
cardio equipment

Explore the World from Home





Explore the world from home

Do you want to check out your holiday destination or do you wish to cycle or run through the famous Central Park in New York City? This is possible with Tunturi Routes.

Make use of the videos users have uploaded all around the world. The resistance of your cardio equipment will sync automatically with the elevation changes in the video. It's like you are there...



Choose from 50,000+ videos

Never get bored on your cardio trainer again. The platform offers you 50,000+ videos you can choose to play. The videos are from places all over the world, from the United 56 States to Australia and everything in between.





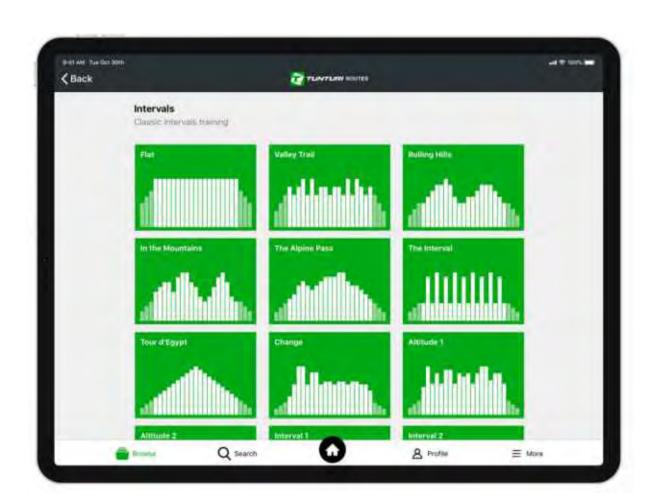
Cycle, cross and run at your own level

Is cycling up the Alpe 'D Huez on your bucket list, but still far out of reach? You can easily adjust the difficulty of video, which makes it possible for you to conquer mountains at your own level. Is the road ahead not challenging enough, increase the level of difficulty and challenge yourself.



Follow coaching classes from home

Do you know spin classes? A room full of sweaty people on spinning bikes accompanied by loud music? Coaches around the world have uploaded their coaching lessons on the platform, so you can follow the instructions of the coach from the comfort of your own home.



Expand your training profiles

Doesn't your cardio trainer have enough training programs? No worries! Tunturi Routes offers a lot more training programs to do interval training. Start an interval training profile you like and decide yourself how long it takes.


SERIES ENDURANCE



MONITOR	DISPLAY TYPE	10 INCH LCD BACKLIGHT + 4 LED (GRAPHICAL PROFILES)	ERGONOMICS	RUNNING BELT / PROFILE	1.8 MM / CROSS TIP
GENERAL	PROGRAMS TOTAL	36 PRESET 3 USER 1 QUICK START 1 BODY FAT 1 DISTANCE COUNTDOWN 1 CALORIES COUNTDOWN		HANDGRIP CONTROL SPEED/INCLINE	•
				FRONT HANDLEBAR	•
				HEART RATE VIA HANDSETS	•
	TIME, DISTANCE,	1 TIME COUNTDOWN		ANALOG CHESTBELT CONNECTION	✓ 5.0 - 5.4 KHZ
	CALORIE	5.5 HP DC	EXTRA	BLUETOOTH CHEST BELT CONNECTION	⊘ VIA APP
	SPEED	0.8 - 22 KM/H		BOTTLE HOLDER	⊘
	INCLINE	15		TRANSPORT WHEELS	•
	RUNNING SURFACE	w 55 x ∟ 153 CM		ВLUЕТООТН	•
	RUNNING DECK TYPE	21 MM		USB CHARGER	⊘
	FOLDABLE	SOFT DROP		APPS (ANDROID / IOS)	(TUNTURI ROUTES / ANYRUN / KINOMAP)
	SHOCK ABSORBING	T-FLEX COMFORT TOP		TABLET SUPPORT	②
	MAX USER WEIGHT	150 KG		STEP COUNTER	•
				USE	LIGHT COMMERCIAL



MONITOR	DISPLAY TYPE	4 LED + 400M TRACK	ERGONOMICS	RUNNING BELT / PROFILE	1.6 MM / SAND
	PROGRAMS TOTAL	36 PRESET		HANDGRIP CONTROL SPEED/INCLINE	•
		3 USER 1 QUICK START		FRONT HANDLEBAR	⊘
		1 BODY FAT 1 DISTANCE COUNTDOWN 1 CALORIES COUNTDOWN		HEART RATE VIA HANDSETS	•
	TIME, DISTANCE,	1 TIME COUNTDOWN		ANALOG CHESTBELT CONNECTION	✓ 5.0 - 5.4 KHZ
GENERAL	CALORIE	✓		BLUETOOTH CHEST BELT CONNECTION	✓ VIA APP
	MOTOR	4.5 HP DC		BOTTLE HOLDER	O
	SPEED	1.0 - 20 KM/H			
	INCLINE	15		TRANSPORT WHEELS	V
	RUNNING SURFACE	W 50 x L 140 CM		BLUETOOTH	⋖
		18 MM		USB CHARGER	
	FOLDABLE	SOFT DROP		APPS (ANDROID / IOS)	(TUNTURI ROUTES / ANYRUN KINOMAP)
	SHOCK ABSORBING	T-FLEX COMFORT PLUS		TABLET SUPPORT	•
	MAX USER WEIGHT	135 KG		STEP COUNTER	•
				USE	HOME



IITOR	DISPLAY SIZE	5.5 INCH	GENERAL	BRAKE SYSTEM	PMS, SERVOMOTOR	ERGONOMICS	ADJUSTABLE MONITOR	•
	DISPLAY TYPE	COLOR LCD BACKLIGHT		FLYWHEELSYSTEM	32 KG		HANDLEBARS FIXED AND SWIVEL	
	PROGRAMS TOTAL	21		RESISTANCE	350 W			•
		1 MANUAL, 12 PRESET, 4 HEART RATE, 1 WATT, 1 RECOVERY, 1 BODY FAT/BMI 1 USER		ERGOMETER	•		HEART RATE VIA HANDSETS	•
				POWER SUPPLY	ADAPTER 9V/1A		ANALOG CHESTBELT CONNECTION	₹ 5.0 - 5.4 KHZ
				STRIDE LENGTH	19 INCH / 50 CM		BLUETOOTH CHEST	
	RESISTANCE LEVELS	32		PEDALS	COMFORT		BELT CONNECTION	Ø
	WATT PROGRAM	10 - 350 PER 5 WATT		DIMENSIONS	L 195 W 74 H 162 CM		BOTTLE HOLDER	HOLDER + BOTTLE
	FITNESS TEST	•		MAX. USER WEIGHT	135 KG		TRANSPORT WHEELS	ROBUST
	TIME, DISTANCE,	_				EXTRA	BLUETOOTH	•
	CALORIE	0					APPS (ANDROID / IOS)	TUNTURI ROUTES ICONSOLE- TRAINING/KINOMAP/ZWIFI
							TABLET SUPPORT	②
							USE	HOME

SERIES	PERFORMANCE
ТҮРЕ	E50R



ONITOR	DISPLAY TYPE	5.5 INCH COLOR LCD BACKLIGHT	GENERAL	BRAKE SYSTEM	PMS, SERVOMOTOR	ERGONOMICS	HANDLEBAR	FIXED
	PROGRAMS TOTAL	21		FLYWHEELSYSTEM	11 KG		SEAT	COMFORT
		1 MANUAL 12 PRESET		RESISTANCE	350 W		SEAT ADJUSTMENT	HORIZONTAL
	4 HEART RATE 1 WATT		ERGOMETER	•	B	BACKREST	COMFORT	
		1 RECOVERY 1 BODY FAT/BMI 1 USER		POWER SUPPLY	ADAPTER 9V/1A		BACKREST ADJUSTABLE	ANGLE
	RESISTANCE LEVELS	32		PEDALS	COMFORT		HEART RATE VIA	Ø
	WATT PROGRAM 0 10 - 350 PER 5	10 - 350 PER 5 WATT	DIMENSIONS	L 168 W 64 H 122 CM		HANDSETS	•	
	FITNESS TEST	FITNESS TEST		MAX. USER WEIGHT	135 KG		ANALOG CHESTBELT CONNECTION	⋘ 5.0 - 5.4 KHZ
	TIME, DISTANCE, CALORIE	•					BLUETOOTH CHEST BELT CONNECTION	•
							TRANSPORT WHEELS	ROBUST
						EXTRA	BLUETOOTH	•
							APPS (ANDROID / IOS)	TUNTURI ROUTES / ICONSOLE+ TRAINING KINOMAP / ZWIFT
							TABLET SUPPORT	•
							USE	номе



AN EXQUISITE RELAXING MASSAGE EXPERIENCE



The No.1 in Europe

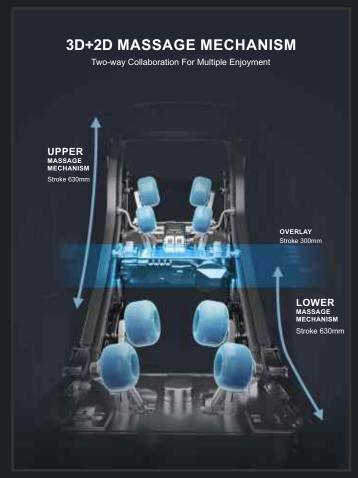






1684mm 1970mm

















3D Technology Intelligent Massage

- Zero Wall
- Hip Swing
- Free Downloadable APP
- Fast-pairing Bluetooth
- Sole Roller Massage
- Shoulder 3 Width Switchable
- Negative ion Release
- S Contours Massage







123CM



3D Massage



Auto Modes



2 Memo Modes



LCD Controller



Zero Gravity



Arm Air Bag & Heating



L Shape Arm Massage



Zero Space



A Key to Translation



S Shape Long Rail



Massage Area on Back



Back Carbon Fibre Heater



Width Adjustable on Back



Shoulder & Arm Massage



Back Airbag



Back Waist Twist



Waist Stretch



Swing Hip Function



Adjustable Shoulder



Bottock Airbag



Calf Airbag



Sole Airbag & Roller



Magnetic Therapy Function



Arthrosis Traction



Foot Extension



Head Cushion Adjustable



Armrest Disassembling



Negative Oxygen lon



LED Light



Security Protection



Backrest & Calf Rise & Drop



MP3



Time Setting



Bluetooth Function



Program can be downloaded

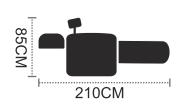
















3D Massage	Auto Modes	3 Memo Modes	Zero Gravity	Backrest & Calf Rise and Drop
Arm Air Bag and Heating	L Shape Arm Massage	Massage Area on Back	Back Carbon Fibre Heater	Width Adjustable on Back
Shoulder And Arm Massage	Back Airbag	Back-waist Twist	Waist Stretch	Buttock Airbag
Arthrosis Traction	Knee Heating	Calf Airbag	Sole Airbag and Roller	VFD Controller
Foot Extension	USB charging point connected with speakers	Child Protection Safety lock	Time setting	Head Cushion Adjustable

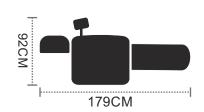
















2D Massage	Auto Modes	2 Memo Modes	LCD Controller
Arm Air Bag and Heating	L Shape Arm Massage	Zero Space	A Key To Translation
L Shape Long Rail	Massage Area on Back	Width Adjustable on Back	Back Carbon Fibre Heater
Adjustable Shoulder	Waist Stretch	Arthrosis Traction	Calf Airbag
Sole Airbag & GuaSha	Sole Gua Sha	Foot Extension	Zero Grravity
Head Cushion Adjustable	Backrest & Calf Rise and Drop	Security Protection	Armrest Disassembling



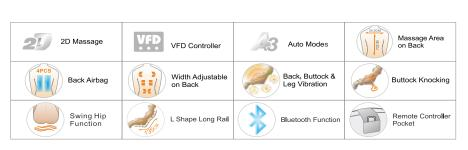
















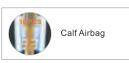
















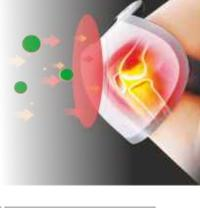






























- SLEEK AND EASY TO USE
- NATURAL MAGNETS INSIDE THAT PROMOTES BLOOD CIRCULATION & RELIEVES KNEE PAIN
- WITH DIFFERENT LEVELS OF MASSAGE PRESSURE
- CARBON FIBRE INFRA-RED HEATER



















IMPORTED IN INDIA BY: Soccer International Private Limited

www.irelaxindia.com www.tunturiindia.com www.vivafitness.net www.californiafitness.in www.vivabikes.in www.vector-x.com

